#### UNITED STATES SECURITIES AND EXCHANGE COMMISSION Washington, D.C. 20549

FORM 8-K

# CURRENT REPORT

Pursuant to Section 13 or 15(d) of the Securities Exchange Act of 1934

Date of Report (Date of earliest event reported): March 12, 2021

### **VECTOR GROUP LTD.**

(Exact Name of Registrant as Specified in Its Charter)

Delaware
(State or Other Jurisdiction of Incorporation)

			(State of Galer st	another or meorporation)			
	1-5759				65-094	9535	
(Commission File Number)				(I.R.S. Employer Identification No.)			
	4400 Biscayne Boulevard	Miami	Florida		331:	37	
	(Address of Principal Executive Office	es)			(Zip C	ode)	
		(		805) 579-8000 ne Number, Including Area Code)			
Check the a	appropriate box below if the Form 8-K filing is intended to	simultaneously s	atisfy the filing oblig	gation of the registrant under any of the fo	lowing provisions (see G	eneral Instruction A.2. below):	
	Written communications pursuant to Rule 425 under	the Securities Ac	t (17 CFR 230.425)				
	Soliciting material pursuant to Rule 14a-12 under th	e Exchange Act (1	17 CFR 240.14a-12)				
	Pre-commencement communications pursuant to Rule 14d-2(b) under the Exchange Act (17 CFR 240.14d-2(b))						
	Pre-commencement communications pursuant to Ru	ıle 13e-4(c) under	the Exchange Act (1	7 CFR 240.13e-4(c))			
		Se	curities Registere	d Pursuant to 12(b) of the Act:			
	Title	of each class:			Trading	Name of each exchange	
					Symbol(s)	on which registered:	
Common stock, p	oar value \$0.10 per share				VGR	New York Stock Exchange	
Indicate by chapter).	check mark whether the registrant is an emerging growth	company as defin	ed in Rule 405 of the	Securities Act of 1933 (§230.405 of this	chapter) or Rule 12b-2 of	the Securities Exchange Act of 1934 (§240.12b-2 of thi	
Emerging g	rowth company						
If an emergi	ing growth company, indicate by check mark if the registre Act. $\Box$	ant has elected no	t to use the extended	transition period for complying with any	new or revised financial a	eccounting standards provided pursuant to Section 13(a)	

#### Item 7.01. Regulation FD Disclosure

Vector Group Ltd. (NYSE:VGR) (the "Company") has prepared materials for presentations to investors. The materials are furnished (not filed) as Exhibits 99.1, 99.2 and 99.3 to this Current Report on Form 8-K pursuant to Regulation FD.

#### Non-GAAP Financial Measures

Exhibits 99.1, 99.2 and 99.3 contain the Non-GAAP Financial Measures discussed below

Please refer to Current Reports on Form 8-K dated February 25, 2021, February 28, 2020, October 4, 2019, and May 3, 2019 for reconciliations of financial measures prepared in accordance with GAAP to Non-GAAP Financial Measures

Adjusted EBITDA, Tobacco Adjusted EBITDA, New Valley LLC Adjusted EBITDA and Douglas Elliman Realty, LLC Adjusted EBITDA (hereafter, referred to as "the Non-GAAP Financial Measures") are financial measures not prepared in accordance with generally accepted accounting principles ("GAAP"). The Company believes that the Non-GAAP Financial Measures are important measures that supplement discussions and analysis of its results of operations and enhances an understanding of its operating performance. The Company believes the Non-GAAP Financial Measures provide investors and analysts with a useful measure of operating results unaffected by differences in capital structures and ages of related assets among otherwise comparable companies.

Management uses the Non-GAAP Financial Measures as measures to review and assess operating performance of the Company's business, and management and investors should review both the overall performance (GAAP net income) and the operating performance (the Non-GAAP Financial Measures) of the Company's business. While management considers the Non-GAAP Financial Measures to be important, they should be considered in addition to, but not as substitutes for or superior to, other measures of financial performance prepared in accordance with GAAP, such as operating income, net income and cash flows from operations. In addition, the Non-GAAP Financial Measures are susceptible to varying calculations and the Company's measurement of the Non-GAAP Financial Measures may not be comparable to those of other companies.

EBITDA is defined as net income before, interest, taxes, depreciation and amortization. Non-GAAP Financial Measures include adjustments for change in fair value of derivatives embedded within convertible debt, loss on extinguishment of debt, litigation settlements and judgment expense, impact of Master Settlement Agreement settlements, restructuring charges, net gains on sales of assets (for purposes of Adjusted EBITDA only), and impairments of goodwill and intangible assets. For purposes of Adjusted EBITDA only, adjustments include equity in earnings from investments, equity in losses from real estate ventures, stock-based compensation expense, and other, net.

New Valley LLC, the real estate subsidiary of Vector Group Ltd., operates a real estate services, technology and investment business through its ownership of Douglas Elliman, the largest residential brokerage firm in the New York metropolitan area, and a minority stake in numerous real estate ventures. New Valley LLC Adjusted EBITDA is defined as the portion of Adjusted EBITDA that relates to New Valley. New Valley's Adjusted EBITDA does not include an allocation of expenses from the Corporate and Other segment of Vector Group Ltd.

#### Forward-Looking Statements

This Current Report on Form 8-K contains forward-looking statements, which involve risk and uncertainties. The words "could", "believe," "expect," "estimate," "may," "will," "could," "plan," or "continue" and similar expressions are intended to identify forward-looking statements. The Company's actual results could differ significantly from the results discussed in such forward-looking statements. Factors that could cause or contribute to such differences in results and outcomes include, without limitation, those discussed under the heading "Risk Factors" in the Company's Annual Report on Form 10-K for the year ended December 31, 2020. Readers are urged not to place undue reliance on these forward-looking statements, which speak only as of the date of this Current Report on Form 8-K. The Company undertakes no obligation to (and expressly disclaims any obligation to) revise or update any forward-looking statement, whether as a result of new information, subsequent events, or otherwise (except as may be required by law), in order to reflect any event or circumstance which may arise after the date of this Current Report on Form 8-K.

#### Item 9.01. Financial Statements and Exhibits

(c) Exhibit.

Exhibit No.	Exhibit
<u>99.1</u>	Investor presentation of Vector Group Ltd. dated March 2021 (furnished pursuant to Regulation FD).
<u>99.2</u>	Fact Sheet of Vector Group Ltd. dated March 2021 (furnished pursuant to Regulation FD).
<u>99.3</u>	Fact Sheet of New Valley LLC dated March 2021 (furnished pursuant to Regulation FD).
104	Cover Page Interactive Data File (embedded within the Inline XBRL document).

#### SIGNATURE

Pursuant to the requirements of the Securities Exchange Act of 1934, as amended, the registrant has duly caused this report to be signed on its behalf by the undersigned hereunto duly authorized.

#### VECTOR GROUP LTD.

By: [s/ J. Bryant Kirkland III

J. Bryant Kirkland III

Senior Vice President, Treasurer and Chief Financial Officer

Date: March 12, 2021



# **INVESTOR PRESENTATION**

March 2021



### **DISCLAIMER**

This document and any related oral presentation does not constitute an offer or invitation to subscribe for, purchase or otherwise acquire any equity or debt securities or other instruments of Vector Group Ltd. ("Vector," "Vector Group Ltd." or "the Company") or its subsidiaries and nothing contained herein or its presentation shall form the basis of any contract or commitment whatsoever.

The distribution of this document and any related oral presentation in certain jurisdictions may be restricted by law and persons into whose possession th document or any related oral presentation comes should inform themselves about, and observe, any such restriction. Any failure to comply with these restrictions may constitute a violation of the laws of any such other jurisdiction.

The information contained herein does not constitute investment, legal, accounting, regulatory, taxation or other advice and the information does not tal into account your investment objectives or legal, accounting, regulatory, taxation or financial situation or particular needs. You are solely responsible for forming your own opinions and conclusions on such matters and the market and for making your own independent assessment of the information. You are solely responsible for seeking independent professional advice in relation to the information and any action taken on the basis of the information.

The following presentation may contain "forward-looking statements," including any statements that may be contained in the presentation that reflevector's expectations or beliefs with respect to future events and financial performance, such as the impact of the Covid-19 pandemic on the Company business and operations. These forward-looking statements are subject to certain risks and uncertainties that could cause actual results to differ material from those contained in any forward-looking statement made by or on behalf of the Company, including the risk that changes in Vector's capit expenditures impact its expected free cash flow and the other risk factors described in Vector's annual report on Form 10-K for the year ended December 31, 2020, as filed with the SEC. Please also refer to Vector's Current Reports on Forms 8-K, filed on October 2, 2015, November 15, 2016, March 1, 2011 May 3, 2018, June 14, 2018, September 28, 2018, February 28, 2019, May 3, 2019, October 4, 2019, February 28, 2020 and February 25, 202 (Commission File Number 1-05759) as filed with the SEC for information, including cautionary and explanatory language, relating to Non-GAAP Financi Measures in this Presentation labeled "Adjusted".

Results actually achieved may differ materially from expected results included in these forward-looking statements as a result of these or other factors. D to such uncertainties and risks, potential investors are cautioned not to place undue reliance on such forward-looking statements, which speak only as of date on which such statements are made. The Company disclaims any obligation to, and does not undertake to, update or revise and forward-looking statements in this presentation.



### **INVESTMENT HIGHLIGHTS & PORTFOLIO**

#### Overview

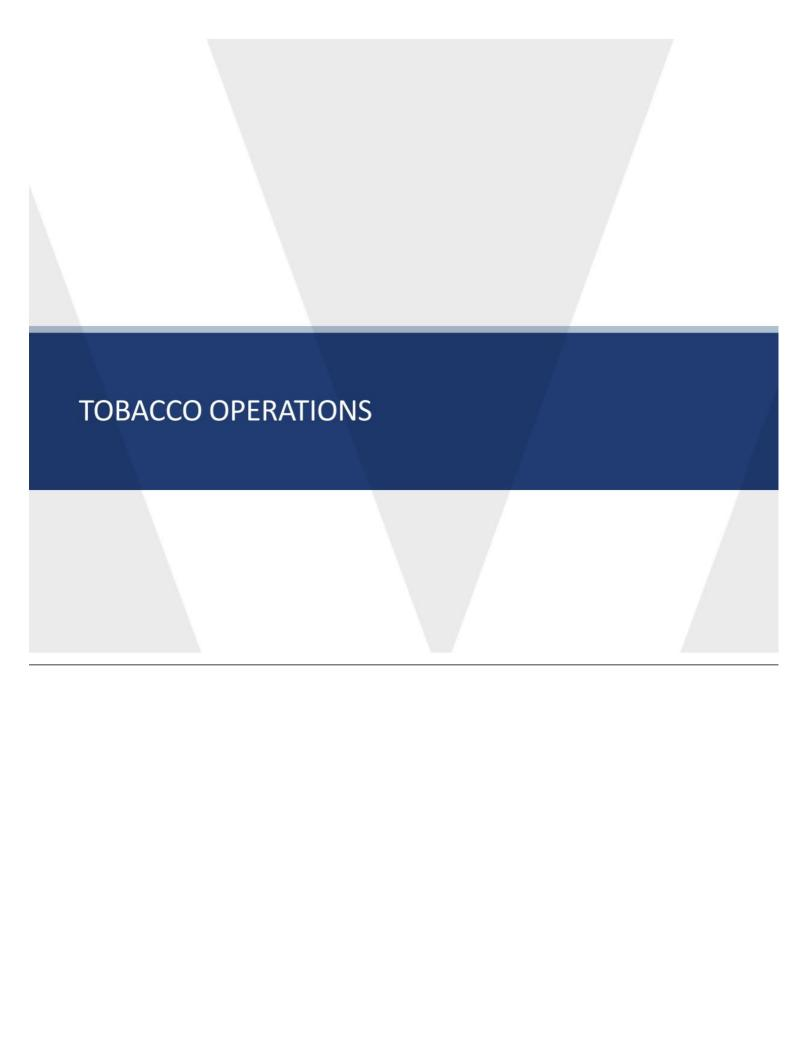
- Diversified Holding Company with two primary businesses with iconic brand names: tobacco (Liggett Group) and real estate (Douglas Elliman)
- History of strong earnings with Adjusted EBITDA of \$333.4 million for the year ended December 31, 2020<sup>(1)</sup>
  - Tobacco Adjusted EBITDA of \$328.0 million for the year ended December 31, 2020(2)
  - Despite challenges from the COVID-19 pandemic, Douglas Elliman produced revenues of \$774.0 million and Adjusted EBITDA of \$22.1 million for the year ended December 31, 2020 (3)
- Diversified portfolio of consolidated and non-consolidated real estate investments at New Valley
- Maintains substantial liquidity with cash, marketable securities and long-term investments of \$541 million (including cash of \$45 million at Liggett and \$94 million at Douglas Elliman) as of December 31, 2020.
- As of December 31, 2020, seasoned management team (CEO, COO, CFO and General Counsel) with average tenure of 26 year with Vector Group
- Management team and directors beneficially own approximately 9% of the equity of Vector Group
- Perpetual cost advantage over the largest U.S. tobacco companies annual cost advantage ranged between \$160 million and \$169 million from 2012 to 2020(4)

(1) Vector's Net income for the year ended December 31, 2020 was \$92,9 million. Adjusted EBITDA is a Non-GAAP Financial Measure. Please refer to Exhibit 99.1 of the Company's Current Report on Form 8-K, filed February 25, 2021 (Table 2), for a reconciliation of Net income

(1) Vector's Net Income for the year enaded December 31, 2020 was \$92.9 million. Adjusted BITDA is a Non-GAAP Financial Measure. Please refer to Exhibit 99.1 of the Company's Current Report on Form 8-K, filed February 25, 2021 (Table 2), for a reconciliation of Net Income to Adjusted EBITDA is a Non-GAAP Financial Measure and is defined in 2 and 5 of Exhibit 99.1 to the Company's Current Report on Form 8-K, filed February 25, 2021.

(3) Douglas Eliman's Net (Boss) was \$(48.2) in 180.0 for the year ended December 31, 2020. Adjusted EBITDA is a Non-GAAP Financial Measure. Please refer to Exhibit 99.1 of the Company's Current Report on Form 8-K, filed February 25, 2021, for a reconciliation of Adjusted EBITDA to net income (Table 7) as well as the Disclaimer to this document.

(4)Cost advantage applies only to cigarettes sold below applicable market share exemption (approximately 1.93% of cigarettes sold in the United States).





### LIGGETT GROUP OVERVIEW

- Fourth-largest U.S. cigarette manufacturer; founded in 1873
  - Core Discount Brands Eagle 20's, Pyramid, Montego, Grand Prix, Liggett Select and Eve
  - Partner Brands USA, Bronson and Tourney
- Consistent and strong cash flow
  - Tobacco Adjusted EBITDA of \$328.0 million for the year ended December 31, 2020 (1)
  - Low capital requirements with capital expenditures of \$4.5 million related to tobacco operations for the year ended
     December 31, 2020
- Current cost advantage of approximately \$0.79 per pack<sup>(2)</sup> compared to the largest U.S. tobacco companies
  expected to maintain, or gain, market share and drive profit in core brands
  - Pursuant to the MSA, Liggett has no payment obligations unless its market share exceeds a market share exemption of approximately 1.65% of total cigarettes sold in the United States, and Vector Tobacco has no payment obligations unles its market share exceeds a market share exemption of approximately 0.28% of total cigarettes sold in the United States
  - MSA exemption annual cost advantage ranged between \$160 million and \$169 million for Liggett and Vector Tobacco from 2012 to 2020







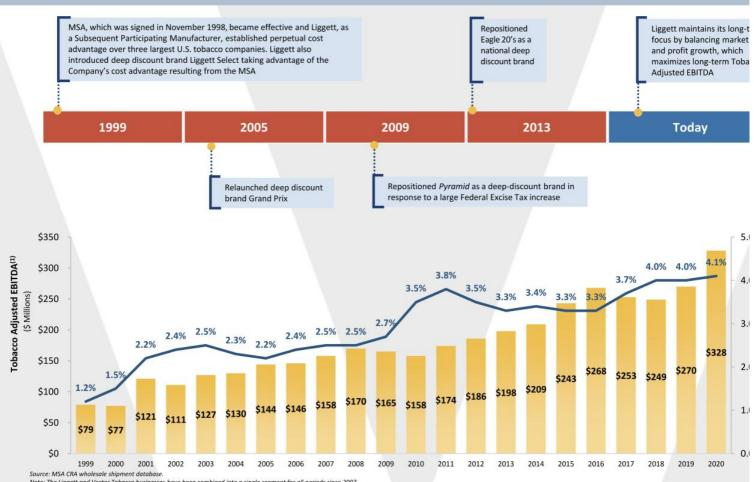








### LIGGETT GROUP HISTORY



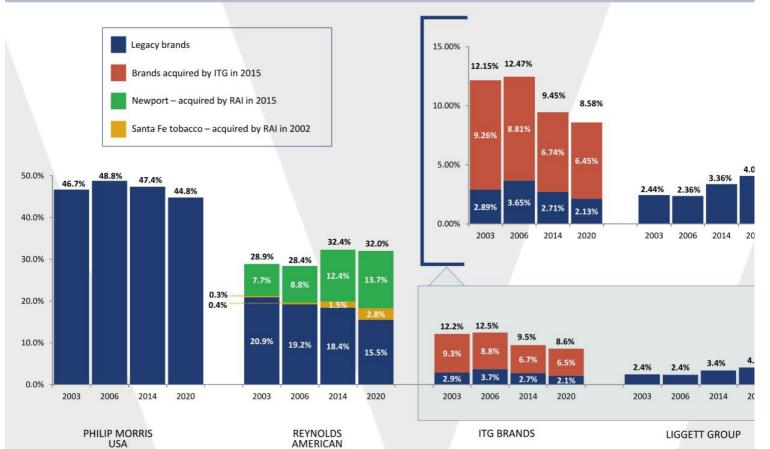
Source: MSA CRA wholesale shipment database.

Note: The Liggett and Vector Tobacco businesses have been combined into a single segment for all periods since 2007.

Vector's operating income from the tobacco segment for the periods presented was \$319.5 million for the year ended December 31, 2020. Tobacco Adjusted EBITDA is a Non-GAAP Financial Measure and is defined in Table 2 and Table 5 of Exhibit 99.1 to the Company's Current Reports on Form 8-K, filed October 2, 2015, November 15, 2016, and Table 5 of Exhibit 99.1 to the Company's Current Reports on Form 8-K, filed October 2, 2015, November 15, 2016, and Table 5 of Exhibit 99.1 to the Company's Current Reports on Form 8-K, filed October 2, 2015, November 15, 2016, and Table 5 of Exhibit 99.1 to the Company's Current Reports on Form 8-K, filed October 2, 2015, November 15, 2016, and Table 5 of Exhibit 99.1 to the Company's Current Reports on Form 8-K, filed October 2, 2015, November 15, 2016, and Table 5 of Exhibit 99.1 to the Company's Current Reports on Form 8-K, filed October 2, 2015, November 15, 2016, and Table 5 of Exhibit 99.1 to the Company's Current Reports on Form 8-K, filed October 2, 2015, November 15, 2016, and Table 5 of Exhibit 99.1 to the Company's Current Reports on Form 8-K, filed October 2, 2015, November 15, 2016, and Table 5 of Exhibit 99.1 to the Company's Current Reports on Form 8-K, filed October 2, 2015, November 15, 2016, and Table 5 of Exhibit 99.1 to the Company's Current Reports on Form 8-K, filed October 2, 2015, November 15, 2016, and Table 5 of Exhibit 99.1 to the Company's Current Reports on Form 8-K, filed October 2, 2015, November 15, 2016, and Table 5 of Exhibit 99.1 to the Company's Current Reports on Form 8-K, filed October 2, 2015, November 15, 2016, and Table 2 of Exhibit 99.1 to the Company's Current Reports on Form 8-K, filed October 2, 2015, November 2 of Exhibit 99.1 to the Company's Current Reports on Form 8-K, filed October 2, 2015, November 2 of Exhibit 99.1 to the Company's Current Reports on Form 8-K, filed Oc Reports on Form 8-K, filed February 28, 2020.



### ADJUSTED U.S. TOBACCO INDUSTRY MARKET SHARE



Source: The Maxwell Report's sales estimates for the cigarette industry for the year ended 2003 (February 2004), 2006 (February 2007) and 2014 (March 2015) and internal estimates for the year ended 12/31/2020.

(1) Actual Market Share in 2003, 2006 and 2014 reported in the Maxwell Report for Reynolds American was 29.6%, 27.6% and 23.1%, respectively, and, for ITG Brands, was 2.9%, 3.7%, and 2.7%, respectively. Adjusted market share has been computed by Vector Group by applying historical market share of each brand to the present owner of by frand. Thus, the graph assured trands on January 1, 2003. The legacy brands market share of Reynolds American in 2003 includes the market share of Brown Williamson, which was acquired by Reynolds American in 2004. In 2015, Reynolds American acquired Lorillard Tobacco Company, which manufactured the Newport brand, and sold a portfolio of brands, including the Winston, Salem, Kool and Maverick brands to ITG

(2) Does not include smaller manufacturers, whose cumulative market shares were 9.8%, 7.9%, 8.9% and 10.5% in 2003, 2006, 2014 and 2020, respectively.



### **TOBACCO LITIGATION AND REGULATORY UPDATES**

### Litigation

- In 2013, Liggett reached a settlement with approximately 4,900 Engle progeny plaintiffs
  - Liggett agreed to pay \$62 million in cash and annual payments of \$3.4 million from 2015 to 2028
  - As of December 31, 2020, 41 Engle progeny cases remain pending.
- Liggett is also a defendant in 70 non-Engle smoking-related individual cases and three smoking-related actions where either a class had been certified or plaintiffs were seeking class certification
- The Mississippi Attorney General filed a motion to enforce Mississippi's 1996 settlement agreement with Liggett and alleged that Liggett owes Mississippi approximately \$36 million in damages (including interest through December 2020)
   Proceedings are pending.

### Regulatory

- Since 1998, the MSA has restricted the advertising and marketing of tobacco products
- Minimum Price Legislation
  - Legislation was recently passed in Colorado that contained a provision setting a floor on the minimum retail price of cigarettes sold in Colorado. Liggett commenced litigation challenging the legality of the minimum price provision. If other states enact similar legislation, the result could negatively impact our future financial condition, results of operations and cash flow.
- Certain states have passed legislation banning the sale of menthol cigarettes
- Family Smoking Prevention and Tobacco Control Act (2009) granted the FDA the authority to regulate (but not ban) tobacco products
  - On March 16, 2018, FDA initiated regulatory process to consider setting maximum nicotine level for cigarettes
  - On March 21, 2018, FDA initiated regulatory process to consider implementing a ban on menthol and other flavors

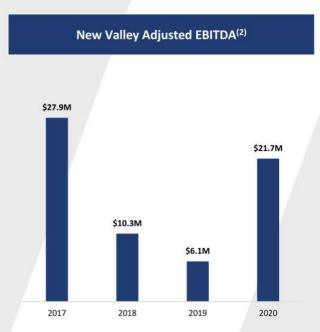




### **REAL ESTATE OVERVIEW**

- New Valley, which owns Douglas Elliman Realty, LLC, is a diversified real estate technology and services company that is seeking to acquire or invest in additional real estate properties or projects
- New Valley has approximately \$159 million(1) invested, as of December 31, 2020, in a broad portfolio of re estate ventures





(1) Net of cash returned.
(2) New Yalley's net income (loss) was \$37.6M, \$14.8M, \$(11.4M) and \$(75.9M) for the periods presented. Adjusted EBITDA is a non-GAAP financial measure. For a reconciliation of Net income (loss) to Adjusted EBITDA, please see Vector Group Ltd.'s Current Reports on Form 8-K, filed on May 3, 2019, February 28, 2020 and February 25, 2021 and Form 10-K for the fiscal year ended December 31, 2020 as well as the Disclaimer to this document on Page 2. New Valley's Adjusted EBITDA do not include an allocation of Vector Group Ltd.'s Corporate and Other Expenses (for purposes of computing Adjusted EBITDA) of \$13.0M. \$15.0M, \$17.1M and \$16.4M for the periods presented, respectively.



### **DOUGLAS ELLIMAN REALTY, LLC**

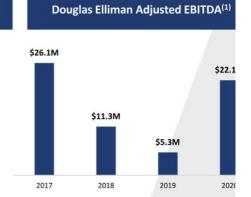
- Largest residential real estate brokerage firm in the New York metropolitan area and sixth-largest residential brokerage firm in the U.S.
- Douglas Elliman has more than 7,000 affiliated agents and approximately 105 offices in the U.S.
- Douglas Elliman's alliance with Knight Frank provides a network with approximately 500 offices across 60 countries with approximately 19,000 affiliated agents
- Douglas Elliman also offers title and settlement services, relocation services, and residential property management services through various subsidiaries







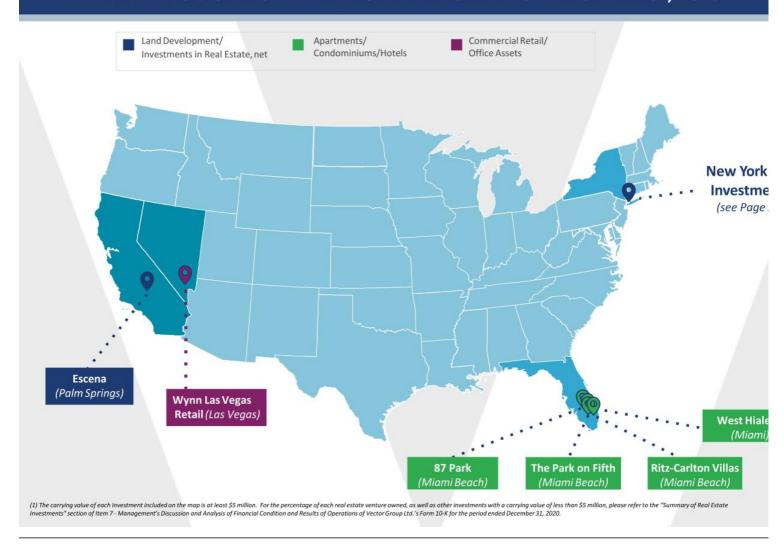




(1) Douglas Elliman's net income (loss) was \$21.4M, \$5.2M, \$6.2M and \$(62.7M) for the periods presented. Adjusted EBITDA is a non-GAAP financial measure. For a reconciliation of Adjusted EBITDA to net income (loss), please see Vector Group Ltd.'s Current Reports on Forms 8-K, filed on March 1, 2017, May 3, 2018, June 14, 2018, February 28, 2019, February 28, 2020 and February 25, 2021, Form 10-K for the fiscal year ended December 31, 2020 as well as the Disclaimer to this document on Page 2.



# NEW VALLEY'S SIGNIFICANT REAL ESTATE INVESTMENTS AT DECEMBER 31, 2020 (1)





# NEW VALLEY'S SIGNIFICANT REAL ESTATE VENTURES IN NEW YORK CITY AT DECEMBER 31, 2



- 1. Townhome in TriBeCa (11 Beach Street)
- 2. The Dime (Havemeyer Street) Brooklyn
- 3. 9 DeKalb Brooklyn
- 4. Meatpacking Plaza Meatpacking District

(1) The carrying value of each Investment included on the map is at least \$5 million. For the percentage of each real estate venture owned, as well as other investments with a carrying value of less than \$5 million, please refer to the "Summary of Real Estate Investments" section of Item 7 - Management's Discussion and Analysis of Financial Condition and Results of Operations of Vector Group Ltd.'s Form 10-K for the period ended December 31, 2020.

(1)



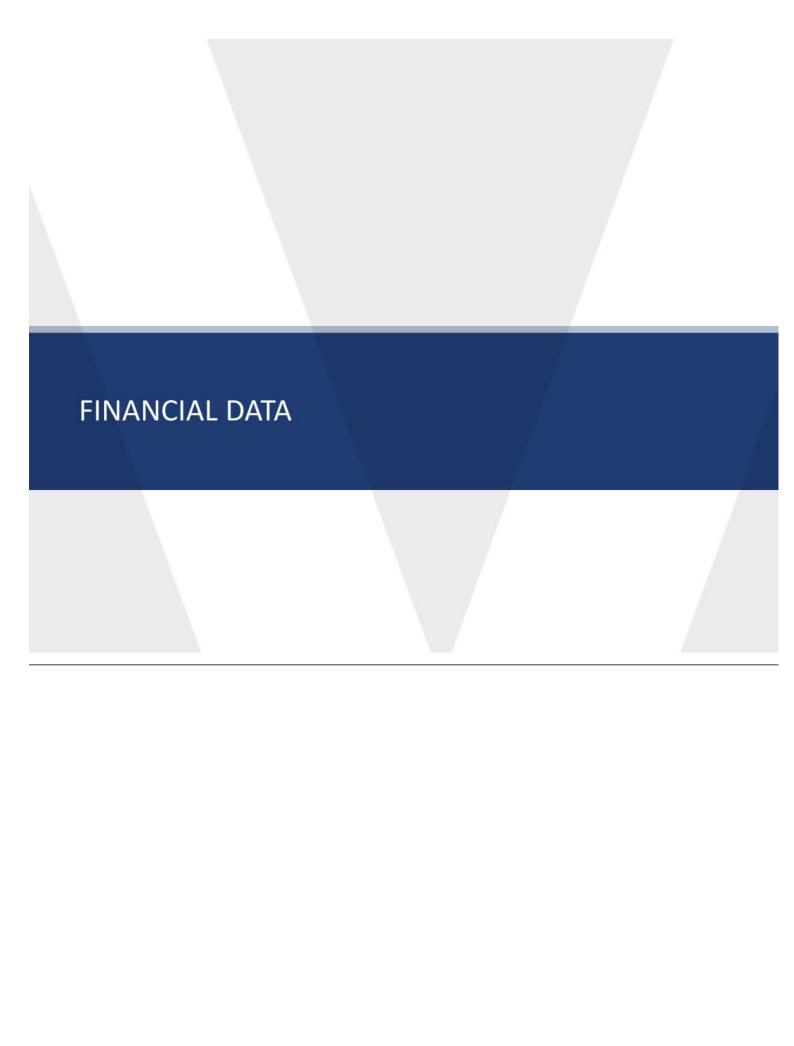
# **NEW VALLEY'S REAL ESTATE SUMMARY AS OF DECEMBER 31, 2020**

(\$ Thousands)

		sh invested / eturned)		nmulative gs / (loss) <sup>(2)</sup>	Carryi	ng value <sup>(2)</sup>	Projected construction end date	Range of ownership	Number of investments
Land owned									
New York City SMSA	\$	5,896	\$	=	\$	5,896	Completed	100%	1
All other U.S. areas		2,141		7,594		9,735	N/A	100%	1
	\$	8,037	\$	7,594	\$	15,631			2
Condominium and Mixed Use Development (	Minority inte	rest owned)							
New York City SMSA	\$	12,324	\$	18,142	\$	30,466	2021 - 2023	3.1% - 46.7%	14
All other U.S. areas	56 56	50,183	10	(13,076)	20	37,107	2021 - 2023	19.6% - 77.8%	7
	\$	62,507	\$	5,066	\$	67,573			21
Apartments (Minority Interest owned)									
New York City SMSA	\$	-	\$	-	\$	-	N/A	N/A	-
All other U.S. areas		982		(982)		9	N/A	7.60%	1
	\$	982	\$	(982)	\$	-			1
Hotels (Minority interest owned)									
New York City SMSA	\$	6,302	\$	(4,919)	\$	1,383	2022	0.4% - 15.7%	3
All other U.S. areas		8,350		(8,350)		-	N/A	15%	1
International		6,048		(4,196)		1,852	N/A	49%	1
	\$	20,700	\$	(17,465)	\$	3,235			5
Commercial and Other (Minority interest ow	ned)		-	-	122				<del>11</del>
New York City SMSA	\$	(9,690)	\$	13,252	\$	3,562	N/A	45.4% - 49%	3
All other U.S. areas		4,737		2,347		7,084	N/A	1.6%	1
	\$	(4,953)	\$	15,599	\$	10,646			4
	-				-				
Total	s	87,273	\$	9,812	\$	97,085			33
Summary									
New York City SMSA	\$	14,832	\$	26,475	\$	41,307			21
All other U.S. areas		66,393		(12,467)		53,926			11
International		6,048		(4,196)	0	1,852			1
	\$	87,273	\$	9,812	\$	97,085			33

[1] For the percentage of each real estate project owned, please refer to the "Summary of Real Estate Investments" section of Item 7 – "Management's Discussion and Analysis of Financial Condition and Results of Operations" of Vector Group Ltd.'s Form 10-K for the period ended December 31, 2020.

[2] Includes interest expense capitalized to real estate ventures of \$7,478






# **ADJUSTED HISTORICAL FINANCIAL DATA**

### (Dollars in millions)



(1) Vector's Net income for the periods presented was \$84.6M, \$58.1M, \$101M and \$92.9M, respectively. Adjusted EBITDA are a Non-GAAP Financial Measure. Please refer to the Company's Current Reports on Form 8-K, filed on February 28, 2019, May 3, 2019, February 28, 2020 and February 25, 2021, respectively (Exhibit 99.1) for a reconciliation of Non-GAAP financial measures to GAAP as well as the Disclaimer to this document on Page 2.





### **SUMMARY**

- Vector Group, a holding company owning Tobacco and Real Estate businesses and holding consolidated cash, investment securities and long-term investments of \$541 million(1) at December 31, 2020 (\$402 million net of cash at Liggett and Douglas Elliman).
  - Vector's CEO, COO, CFO and General Counsel have an average tenure of 26 years with the Company and, along with directors, beneficially owns approximately 8% of Vector's common stock

- Tobacco segment
  - Liggett is the fourth-largest U.S. Cigarette manufacturer with 4.1% wholesale market share and 4.2% retail market share for the year ended December 31, 2020
  - From April 1, 2010 to March 31, 2020, was the only major U.S. cigarette manufacturer to increase both market share and unit volumes
  - \$328.0 million(2) of Tobacco Adjusted EBITDA for the year ended December 31, 2020

- Real Estate segment
  - New Valley owns a diversified portfolio of consolidated and nonconsolidated real estate investments totaling \$97 million at December 31, 2020
  - Douglas Elliman Realty LLC
    - Largest residential real estate brokerage firm in New York Metropolitan area and sixth-largest residential brokerage firm in the U.S.
    - Closed sales volume of \$29.1 billion for the year ended December 31, 2020
    - Revenues have increased from \$541 million in 2014 to \$774 million in 2020

At December 31, 2020 the total amount (\$541 million) includes cash at Douglas Elliman of \$94 million, and cash at Liggett of \$45 million.

Vector's operating income from the tobacco segment for the periods presented was \$319.5 million for the year ended December 31, 2020. Adjusted EBITDA is a Non-GAAP Financial Measure. Please refer to Exhibit 99.1 to the Company's Current Reports on F. K., filed February 25, 2021 (Tables 2 and 5) and February 28, 2021 (Tables 2 and 5), for a reconciliation of Net Income to Adjusted EBITDA and a reconciliation of operating Income from the tobacco segment to Adjusted EBITDA as well as the Disclaimer to this document on Page 2.



### **ADJUSTED EBITDA RECONCILIATION**

(\$ Millions)

	FYE December 31, 2017 2018 2019 2020				
Net income attributed to Vector Group Ltd.	\$ 84.6	\$ 58.1	\$ 101.0	\$ 92.9	
Interest Expense	173.7	203.8	138.4	121.5	
Tax (Benefit) Expense	(1.6)	21.6	32.8	41.8	
Net Income (Loss) Attributed to Non-Controlling Interest	6.2		32.0	41.6	
		(0.1)	17.0	17.6	
Depreciation and Amortization  EBITDA	18.6	18.8	17.9	17.6 \$ 273.9	
	\$ 281.5	\$ 302.1	\$ 290.1		
Change in Fair Value of Derivatives Embedded Within Convertible Debt (1)	(35.9)	(45.0)	(26.4)	(5.0)	
Equity in Losses (Earnings) on Long-Term Investments (2)	0.8	(3.2)	(17.0)	(56.3)	
Net Losses Recognized on Investment Securities	0.7	9.6		(Carrier)	
Equity in (Earnings) Losses from Real Estate Ventures (3)	(21.4)	(14.4)	19.3	44.7	
Loss on Extinguishment of Debt	34.1	4.1	4.3	1	
Stock-Based Compensation Expense (4)	10.9	10.0	9.5	9.5	
Litigation Settlement and Judgment Expense (Income)(5)	6.6	(1.8)	1.0	0.3	
Impact of MSA Settlement (6)	(2.7)	(6.3)		0.3	
Purchase Accounting Adjustments (7)	(2.1)	0.6		V040	
Restructuring Changes (8)	*	1.5	/ 5	3.4	
Net Gains on Sales of Assets	*:		(5)	(1.1)	
Impairments of Goodwill and Intangible Assets(9)	*:			58.3	
Other, Net	(5.4)	(10.3)	(21.4)	5.5	
Adjusted EBITDA	\$ 266.9	\$ 245.3	259.4	\$ 333.4	
Net Adjusted EBITDA Attributed to Non-Controlling Interest	(7.6)	(3.3)	5	858	
Adjustment to reflect additional 29.41% of Douglas Elliman Realty, LLC Adjusted EBITDA (10)	7.7	3.3		(14)	
Adjusted EBITDA Attributed to Vector	\$ 267.0	\$ 245.3	259.4	\$ 333.4	
Operating Income (Loss) by Segment					
Tobacco	\$ 240.4	\$ 246.5	\$ 261.6	\$ 319.5	
Real Estate	21.4	3.4	(2.9)	(49.9)	
Corporate & Other	(26.2)	(25.9)	(27.6)	(24.5)	
Operating Income (Loss)	\$ 235.6	\$ 224.0	231.1	\$ 245.1	
Adjusted EBITDA Attributed to Vector by Segment					
Tobacco	\$ 253.2	\$ 249.2	\$ 270.5	\$ 328.0	
Real Estate (11)	28.0	11.2	6.1	21.8	
Corporate & Other	(14.1)	(15.0)	(17.1)	(16.4)	
filings. Adjusted EBITDA Attributed to Vector	\$ 267.0	\$ 245.3	259.4	\$ 333.4	
Tobacco Real Estate (11) Corporate & Other	28.0 (14.1) 5 267.0 In the amount are equity months and year ended it consolidated in its finan-litigation award at Doug ent. Company's ownership of fice locations and busine, y, LLC reporting unit and	11.2 (15.0) \$ 245.3 in earnings (losses) of \$0, exermber 31, 2019. cial results. las Elliman Realty, LLC. 'Douglas Elliman Realty, trademark.	6.1 (17.1) <b>259.4</b> \$436, \$53,424 and (\$410) LLC, which occurred in 201	21.8 (16.4) \$ 333.4 from Ladenburg Tholmann Finan	



**VGR** LISTED NYSE

Vector Group Ltd. owns Liggett Group, Vector Tobacco and New Valley.

New Valley LLC is a diversified real estate services and technology company that owns Douglas Elliman Realty, LLC.

#### **TOBACCO**

- · Fourth-largest cigarette manufacturer in the U.S. with a strong family of brands Pyramid, Eagle 20's, Montego, Grand Prix, Liggett Select and Eve - representing 14% share of the
- · Focused on brand strength and long-term profit growth, while continuing to evaluate opportunities to pursue incremental volume and margin growth.
- Annual cost advantage due to favorable treatment under the Master Settlement Agreement that ranged between \$160 million and \$169 million from 2012 to 2020.
- The only cigarette company to have reached a comprehensive settlement resolving substantially all of the individual Engle progeny product liability cases pending in Florida. The Engle progeny cases have represented a substantial portion of Liggett's pending litigation.













#### **REAL ESTATE**

- · New Valley, which owns Douglas Elliman Realty, LLC, is a diversified real estate services and technology company that is seeking to acquire or invest in additional real estate
- New Valley has invested approximately \$159 million<sup>1</sup>, as of December 31, 2020, in a broad portfolio of real estate ventures.
- Douglas Elliman is the largest residential real estate brokerage firm in the New York metropolitan area and the sixth-largest in the U.S.
- Douglas Elliman's closings totaled \$29.1 billion for the year ended December 31, 2020, and it has more than more than 6,700 affiliated agents and approximately 105 offices in the U.S.





#### **EXECUTIVE MANAGEMENT**

Howard M. Lorber

President and Chief Executive Officer

Richard J. Lampen

Executive Vice President, Chief Operating Officer

J. Bryant Kirkland III

Senior Vice President, Chief Financial Officer and Treasurer

Senior Vice President, General Counsel and Secretary

Nicholas P. Anson

President and Chief Operating Officer of Liggett

J David Ballard

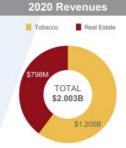
Senior Vice President, Enterprise Efficiency and CTO

#### COMPANY HIGHLIGHTS

- Headquartered in Miami with an executive office in Manhattan and tobacco operations in North Carolina
- Executive management and directors beneficially own 8% of the Company
- Reported cash, marketable securities and long-term investments of \$5413 million as of December 31, 2020
- Recognized as one of America's Most Trustworthy Companies by Forbes in 2013













Contact: Emily Claffey / Ben Spicehandler / Columbia Clancy of Sard Verbinnen & Co (212) 687-8080

vectorgroupltd.com













New Valley LLC, the real estate subsidiary of Vector Group Ltd. (NYSE: VGR), is a diversified real estate services and technology company that owns Douglas Elliman Realty, LLC and is seeking to acquire or invest in additional real estate properties or ventures.

# **NEW VALLEY REAL ESTATE INVESTMENTS**<sup>1</sup>

New Valley has invested approximately \$159 million<sup>2</sup>, as of December 31, 2020, in a broad portfolio of real estate ventures.



### **DOUGLAS ELLIMAN**

- Largest residential real estate brokerage firm in New York metropolitan area and sixthlargest in the United States.
- Closings of \$29.1 billion for the year ended December 31, 2020; Douglas Elliman has more than 6,700 affiliated agents and approximately 105 offices in the U.S.
- Maintains an alliance with Knight Frank— the largest independent residential brokerage in the United Kingdom— to jointly market high-end properties, providing a network with approximately 500 offices across 60 countries with approximately 19,000 affiliated agents.
- Revenues and Adjusted EBITDA (loss) at Douglas Elliman of \$774 million and \$22.1 million,<sup>3</sup> respectively, for the year ended December 31, 2020





#### New Valley's New York Real Estate Investments<sup>1</sup>

- 1. Townhome (11 Beach Street) TriBeCa
- 2. The Dime (Havemeyer Street) Brooklyn
- 3. 9 DeKalb Brooklyn
- 4. Meatpacking Plaza Meatpacking District

#### **EXECUTIVE MANAGEMENT**

Howard M. Lorber President and Chief Executive Officer

Richard J. Lampen
Executive Vice President, Chief Operating
Officer

J. Bryant Kirkland III Senior Vice President, Chief Financial Officer and Treasurer

Marc N. Bell Senior Vice President, General Counsel and Secretary

J. David Ballard Senior Vice President, Enterprise Efficiency and CTO

#### **COMPANY HIGHLIGHTS**

- · Executive offices in Manhattan and Miami
- Douglas Elliman recognized as one of America's Best Places to Work by Forbes in 2021



Please refer to Vector Group Ltd.'s Form 10-K for the period ended December 31, 2020 in the section "Summary of Real Estate Investments" section of Item 7 - Management's Discussion and Analysis of Financial Condition and Results of Operations.

2 Net of cash returned.

Contact: Emily Claffey / Ben Spicehandler / Columbia Clancy of Sard Verbinnen & Co (212) 687-8080

newvalley.com

New Valley's net income (loss) was \$37.6M, \$14.8M, \$(11.4M) and \$(75.9M) for the periods presented. Adjusted EBITDA is a non-GAAP financial measure. For a reconciliation of Net income (loss) to Adjusted EBITDA, please see Vector Group Ltd.'s Current Reports on Form 8-K, filed on May 3, 2013, February 28, 2020 and February 28, 2021 and February 28, 20